

#### Disclaimer



Information provided herein (including statements of opinion and expectation) (the "Information") is given as general information to holders (the "Bondholders") of \$\$242,000,000 Class A-1 Secured Fixed Rate Bonds due 2028 (the "Class A-2 Bonds"), and US\$110,000,000 Class B Secured Fixed Rate Bonds due 2028 (the "Class A-2 Bonds"), and together with the Class A-1 Bonds and the Class A-2 Bonds") issued by Astrea IV Pte. Ltd. (the "Issuer").

This document is intended for the Bondholders (collectively, the "Recipients") only.

This document has been sent to the Recipients in an electronic form. Each Recipient is reminded that documents transmitted via this medium may be altered or changed during the process of electronic transmission and consequently none of Astrea Capital IV Pte. Ltd. (the "Sponsor"), the Issuer, any entity owned by or affiliated to the Sponsor or the Issuer (including, without limitation, AsterFour Assets I Pte. Ltd. (together, the "Asset-Owning Companies")), or any of their respective directors, officers, employees, representatives, advisors and agents (all of the foregoing collectively, the "Issuer Group"), Azalea Investment Management Pte. Ltd. (the "Manager"), Apex Fund and Corporate Services Singapore 1 Pte Limited (formerly known as Sanne (Singapore) Pte Limited), in its capacity as transaction administrator (the "Transaction Administrator") and fund administrator (the "Fund Administrator"), nor any person who controls any of them, nor any director, officer, employee nor agent of any of them or affiliate of any such person (collectively with the Manager, the Transaction Administrator and the Fund Administrator, the "Services Group"), accepts any liability or responsibility whatsoever in respect of any difference between this document distributed to the Recipients in electronic format and any hard copy version available to you.

This document has been prepared based on information available as at 30 May 2023.

None of the Issuer, the Issuer Group or the Services Group makes any representation or warranty with respect to the accuracy or completeness of any Information or idea contained in this document or is under any obligation to update this document, correct any inaccuracies or provide the Recipients with access to any additional material, and each of them reserves the right to amend or replace the same at any time upon their sole discretion. Except where otherwise indicated, the Information speaks as of the date hereof. The Information shall neither be an indication of the state of affairs of the Issuer, the Issuer Group, the limited partnership interests or shareholdings in private equity funds (the "PE Funds") owned by the Asset-Owning Companies (collectively, the "Fund Investments", and each a "Fund Investment"), the portfolio of Fund Investments (the "Portfolio") or any PE Fund, nor constitute an indication that there has been no change in the state of affairs of the Issuer, the Issuer Group, any Fund Investment, the Portfolio or any PE Fund since the date hereof or since the dates as of which information is given.

Nothing contained in this document is, or shall be, relied upon as a promise or representation as to the past or future performance of the Issuer, the Issuer Group, any Fund Investment, the Portfolio or any PE Fund. This document may include certain statements, estimates and projections with respect to the anticipated future financial and operating performance of the Issuer, certain entities within the Issuer Group, any Fund Investment or the Portfolio that should not be regarded as an indication of the future performance or results of the Issuer, the Issuer Group, any Fund Investment, the Portfolio or any PE Fund. Certain information and data in this document were obtained from various external sources, and have not been verified with such sources. Such information and data and any illustrative models or additional evaluation material included in this document may reflect significant assumptions and judgments which may or may not prove to be correct and there can be no assurance that any estimates or projections will be realised.

References to "NAV" in this document means, in relation to any Fund Investment of an Asset-Owning Company at any date, the most recent net asset value of such Fund Investment as reported by the general partner ("GP") or manager of such Fund Investment and adjusted for all distributions received and capital calls made in relation to such Fund Investment after such reported net asset value and up to such date.

All Information contained in this document regarding the Fund Investments, the Portfolio and/or any PE Fund has been prepared on the basis of reports received from the GPs or managers of the PE Funds. None of the Information contained in this document regarding the Fund Investments, the Portfolio and/or any PE Fund has been prepared, reviewed or approved by any PE Fund, the GP or manager of any PE Fund, or any of their affiliates. None of the GP or manager of any PE Fund, or any of their affiliates have any responsibility or liability for the fairness, correctness, accuracy, reasonableness or completeness of such Information contained in this document regarding the Fund Investments, the Portfolio and/or any PE Fund. None of the Issuer, the Issuer Group, the Services Group, or any other person has received any representation, warranty or other assurance with respect to the quality of such information, or has otherwise independently verified such information or determined the accuracy or completeness of such information. Accordingly, the Recipients should not place undue reliance on such information.

This document is not intended to be exhaustive and does not purport to contain all the information that the Recipients may require. Each Recipient should conduct its own investigation and analyses of information contained in the document and rely on its own examination of the aspects of the transaction. The Recipients should not construe any of the contents herein as advice relating to business, financial, legal, taxation or investment matters and are advised to consult their own business, financial, legal, taxation and other advisors and observe all applicable laws and regulations of any relevant jurisdiction.

This document is for the purposes of information only and is not and does not constitute or form part of, and is not made in connection with, any offer, invitation or recommendation to sell or issue, or any invitation or solicitation of any offer to subscribe for or purchase any securities of any entity by any person including, without limitation, in any jurisdiction in which it is unlawful to make such an offer, solicitation or sale, and neither this document nor anything contained in it shall form the basis of, or be relied upon in connection with, any contract or investment decision.

In particular, this document does not constitute an offer of securities for sale in the United States. The Bonds have not been and will not be registered under the U.S. Securities Act of 1933, as amended, and may not be offered, sold or otherwise transferred to U.S. persons or to persons within the United States. No public offering is intended to be conducted in the United States. The Bonds have not been and will not be offered to "retail clients" (within the meaning of section 761G of the Australian Corporations Act")) in Australia, and no Australian prospectus, product disclosure statement or other disclosure document has been prepared or lodged with the Australian Securities and Investments Commission. Any offer or invitation of Bonds (for issue, subscription, delivery or sale) is extended only to a person in Australia who is (a) a "wholesale client" for the purposes of section 761G of the Australian Corporations Act and (b) either a "professional investor" or a "sophisticated investor" for the purposes of section 708 of the Australian Corporations Act. This document or any other document in relation to the Bonds is not intended to be, and persons accessing them must not cause them to be, distributed to, or passed on directly or indirectly, to any other class of persons in Australia. No person referred to in such documentation holds an Australian financial services licence.

None of the Issuer, the Issuer Group or the Services Group shall have any liability for any loss or damage (direct or indirect) suffered by any Recipient or any other prospective purchasers or persons on any account of their use of, any errors therein or reliance on any representations (express or limited) contained in, or any omissions from this document or any information transmitted orally, in writing, electronically or in any other form or the distribution and/or possession of any information in this document to the Recipient or prospective purchasers or persons in the course of its investigation and evaluation of the Issuer, any Fund Investment or the Portfolio and the Bonds.

In this document, references to "\$" and "US\$" are to U.S. dollars and base currency used is U.S. dollars unless otherwise stated.

# Notes to the Distribution Report to Bondholders



- 1. The Tenth Semi-Annual Distribution Report dated 14 June 2023 is for the period from 15 December 2022 to 14 June 2023. It was prepared on the basis of information as of the Distribution Reference Date, 30 May 2023.
- 2. Unless otherwise stated, all capitalised terms herein follow the same definitions as the Prospectus dated 5 June 2018 relating to the offering and issue of the Bonds by Astrea IV Pte. Ltd. (the "Prospectus") and a reference to a Clause number in this report means the corresponding Clause number in the "Priority of Payments" section of the Prospectus.
- 3. Certain monetary amounts in this report have been subject to rounding adjustments. Accordingly, figures shown as totals in certain tables may not be an arithmetic aggregation of the figures which precede them.
- 4. Net Asset Value ("NAV") calculations as of the Distribution Reference Date are based on the most recent NAV of all Fund Investments as reported by the General Partner ("GP") or manager of the applicable Fund Investment and adjusted for distributions received and capital calls made up to 30 May 2023.
- 5. In this document, all references to "\$" and "US\$" are to US dollars.
- 6. EUR:USD exchange rate of 1.00:1.07197 as of 30 May 2023.
- 7. USD:CNY exchange rate of 1:00:7.07170 as of 30 May 2023.
- 8. More information can be found at: <a href="https://www.azalea.com.sg/products/astrea-iv">www.azalea.com.sg/products/astrea-iv</a>.
- 9. For enquiries, please contact Astrea IV Investor Relations at contact@astrea.com.sg.





Semi-annual interest due to Bondholders as of 14 June 2023

> Class A-1 – 4.35% p.a. Class A-2 – 5.50% p.a. Class B – 6.75% p.a.







Bonus Redemption Premium of 0.50% to be paid to Class A-1 Bondholders alongside full redemption of Class A Bonds

47% of Class B Bonds

partially redeemed(1)

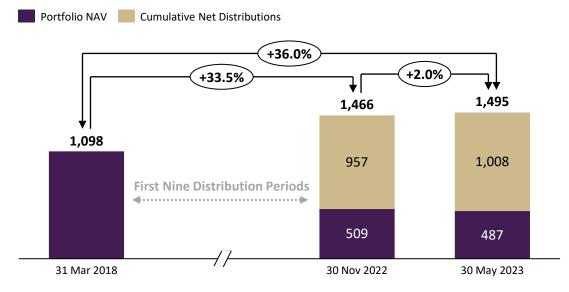
on 14 June 2023

# **Portfolio Activity**



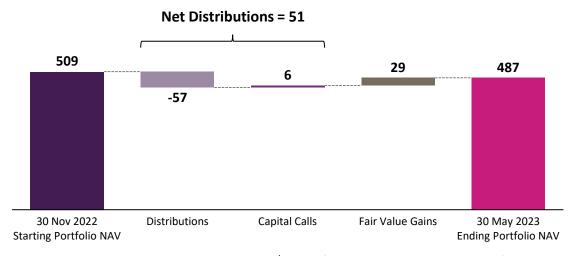
#### **Private Equity Portfolio Appreciation**

(All amounts are in US\$m unless otherwise stated)



- The Astrea IV Portfolio started with an audited NAV as of 31 March 2018 of \$1,098m
- When the underlying investments held by PE Funds are marked-to-market, any appreciation or depreciation will result in a change in NAV. These changes are unrealised gains/losses
- Cumulatively since 31 March 2018, the portfolio appreciated by 36.0% to reach a total value of \$1,495m. The overall appreciation was \$397m, comprising a fair value gain of \$368m in the first nine Distribution Periods and a fair value gain of \$29m in the current period

#### **Private Equity Portfolio Cash Flow Activity**

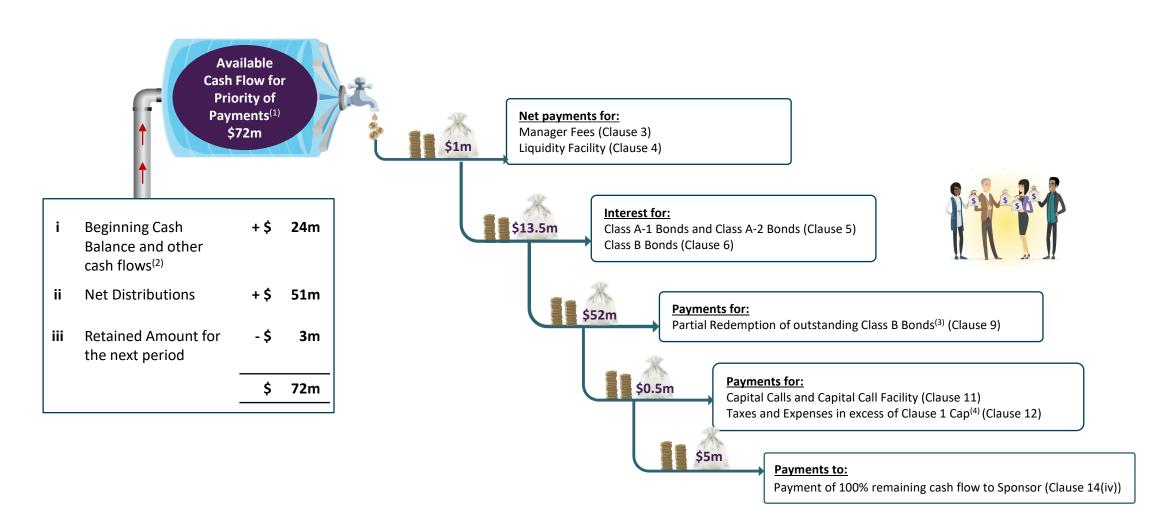


- During the current Distribution Period, \$57m of distributions were received from the PE Funds while \$6m was invested through capital calls
- The net distributions of \$51m were applied to the Priority of Payments. These
  cash flow and unrealised fair value movements resulted in an ending Portfolio NAV of
  \$487m
- At the start of the period, the total Undrawn Capital Commitment of the PE Funds was \$84m. As of 30 Nov 2022, the total Undrawn Capital Commitment was reduced to \$77m

# **Priority of Payments for Tenth Distribution Date**



(All amounts are in US\$ unless otherwise stated)



Notes: (1) Refer to Appendix for detailed list of Priority of Payments.

<sup>(2)</sup> Other cash flows including interest income after deducting certain operating expenses during the period.

<sup>(3)</sup> Refer to Class B Partial Redemption section for more information.

<sup>(4)</sup> As payment of taxes and expenses exceeded aggregate cap of US\$750,000 under Clause 1 in this Distribution Period, the excess amount is paid out under Clause 12.

# **Bond Summary as at Tenth Distribution Date**



Bonds	Bonds Outstanding	Interest Rate (p.a.)	Bonds Redemption	Ratings <sup>(2)</sup> (Fitch / S&P)
Class A-1	Nil	4.35%	Fully Redeemed on 14 June 2023	AA-sf / AA-(sf)
Class A-2	Nil	5.50%	Fully Redeemed on 14 June 2023	A+sf / Not rated
Class B	\$58.3 <sup>(1)</sup>	6.75%	47% Partially Redeemed on 14 June 2023	Asf / Not rated

# **Portfolio**



# **Fund Investments Schedule**

#	Funds	Vintage Year	Region	Strategy	ı	NAV	% of NAV	C	ndrawn apital mitments	Total posure	% of Total Exposure
1	Apollo Overseas Partners (Delaware 892) VI, L.P.	2006	U.S.	Buyout	\$	1.9	0.4%	\$	1.5	\$ 3.4	0.6%
2	Apollo Overseas Partners VIII, L.P.	2013	U.S.	Buyout	\$	11.1	2.3%	\$	3.2	\$ 14.3	2.5%
3	Bain Capital Fund XI, L.P.	2014	U.S.	Buyout	\$	22.7	4.7%	\$	2.9	\$ 25.6	4.6%
4	Blackstone Capital Partners V, L.P. and BCP V-S L.P.	2006	U.S.	Buyout	\$	0.4	0.1%	\$	6.7	\$ 7.1	1.3%
5	Blackstone Capital Partners VI, L.P.	2011	U.S.	Buyout	\$	36.8	7.6%	\$	11.0	\$ 47.8	8.5%
6	Carlyle Partners VI, L.P.	2013	U.S.	Buyout	\$	13.7	2.8%	\$	1.6	\$ 15.3	2.7%
7	Clayton, Dubilier & Rice Fund IX, L.P.(1)	2013	U.S.	Buyout	\$	36.0	7.4%	\$	1.9	\$ 37.9	6.7%
8	Crestview Partners (TE), L.P.	2005	U.S.	Buyout	\$	4.9	1.0%	\$	0.4	\$ 5.3	0.9%
9	Crestview Partners II, L.P.	2008	U.S.	Buyout	\$	20.7	4.3%	\$	4.5	\$ 25.2	4.5%
10	KKR 2006 Fund L.P.	2006	U.S.	Buyout	\$	-	0.0%	\$	0.4	\$ 0.4	0.1%
11	KKR North America Fund XI L.P. (2)	2012	U.S.	Buyout	\$	16.8	3.5%	\$	0.5	\$ 17.3	3.1%
12	Littlejohn Fund V, L.P.	2014	U.S.	Buyout	\$	14.6	3.0%	\$	3.4	\$ 18.0	3.2%
13	MatlinPatterson Global Opportunities Partners III L.P.	2007	U.S.	Buyout	\$	0.2	0.0%	\$	2.3	\$ 2.5	0.4%
14	Onex Partners IV LP	2014	U.S.	Buyout	\$	12.7	2.6%	\$	1.3	\$ 14.0	2.5%
15	Silver Lake Partners III, L.P.(3)	2007	U.S.	Buyout	\$	8.8	1.8%	\$	3.4	\$ 12.2	2.2%
16	Silver Lake Partners IV, L.P.	2013	U.S.	Buyout	\$	102.7	21.1%	\$	1.9	\$ 104.6	18.6%
17	Tailwind Capital Partners (Cayman), L.P.	2007	U.S.	Buyout	\$	-	0.0%	\$	-	\$ -	0.0%
18	TPG Partners IV, L.P.	2003	U.S.	Buyout	\$	0.1	0.0%	\$	0.1	\$ 0.2	0.0%
19	TPG Partners V, L.P.	2006	U.S.	Buyout	\$	0.5	0.1%	\$	1.1	\$ 1.6	0.3%
20	TPG Partners VI, L.P.	2008	U.S.	Buyout	\$	0.6	0.1%	\$	0.6	\$ 1.2	0.2%
21	Vista Equity Partners Fund V-A, L.P.	2014	U.S.	Buyout	\$	19.9	4.1%	\$	3.0	\$ 22.9	4.1%
22	A8 - B (Feeder) L.P.	2012	Europe	Buyout	\$	4.3	0.9%	\$	1.0	\$ 5.3	0.9%

## **Portfolio**



#### **Fund Investments Schedule**

#	Funds	Vintage Year	Region	Strategy	NAV	% of NAV	(	ndrawn Capital Imitments	E	Total cposure	% of Total Exposure
23	CVC Capital Partners VI (B) L.P.	2014	Europe	Buyout	\$ 18.6	3.8%	\$	1.9	\$	20.5	3.6%
24	DBAG Fund VI (Guernsey) L.P.	2013	Europe	Buyout	\$ 8.1	1.7%	\$	0.6	\$	8.7	1.6%
25	EQT Mid Market (No.1) Feeder Limited Partnership	2013	Europe	Buyout	\$ 1.2	0.3%	\$	1.1	\$	2.3	0.4%
26	IK VII No.2 Limited Partnership	2012	Europe	Buyout	\$ 8.0	1.6%	\$	3.0	\$	11.0	2.0%
27	Industri Kapital 2007 Limited Partnership IV	2007	Europe	Buyout	\$ 0.1	0.0%	\$	2.8	\$	2.9	0.5%
28	Permira V L.P.1	2014	Europe	Buyout	\$ 20.8	4.3%	\$	0.8	\$	21.6	3.8%
29	Hahn & Company I L.P.	2011	Asia	Buyout	\$ 14.1	2.9%	\$	0.3	\$	14.4	2.6%
30	KKR Asian Fund II TE Blocker L.P.	2013	Asia	Buyout	\$ 10.8	2.2%	\$	-	\$	10.8	1.9%
31	PAG Asia I LP	2011	Asia	Buyout	\$ 20.9	4.3%	\$	1.7	\$	22.6	4.0%
32	Raine Partners I LP	2010	U.S.	<b>Growth Equity</b>	\$ 0.4	0.1%	\$	0.4	\$	0.8	0.1%
33	Warburg Pincus Private Equity XI-B, L.P.(4)	2012	U.S.	<b>Growth Equity</b>	\$ 41.8	8.6%	\$	0.1	\$	41.9	7.4%
34	FountainVest China Growth Fund, L.P.	2008	Asia	<b>Growth Equity</b>	\$ 0.2	0.0%	\$	4.0	\$	4.2	0.8%
35	Trustbridge Partners II, L.P.	2007	Asia	<b>Growth Equity</b>	\$ 11.4	2.3%	\$	1.1	\$	12.5	2.2%
36	Offshore Mezzanine Partners II, L.P.	2012	U.S.	Private Debt	\$ 0.7	0.1%	\$	6.0	\$	6.7	1.2%
	Total Portfolio	2012 <sup>(5)</sup>	_	-	\$ 486.5	100.0%	\$	76.5	\$	563.0	100.0%

Note: (1) Includes interests in CD&R Brand Continuity SPV, L.P. which represent the Asset Owning Companies' pro-rata interest in one of Clayton Dubilier & Rice's portfolio companies, which has been rolled over to this special purpose vehicle set up and managed by Clayton Dubilier & Rice.

<sup>(2)</sup> Includes interests in KKR Indigo Equity Partners B L.P. which represent the Asset Owning Companies' pro-rata interest in one of KKR North America's portfolio companies, which was rolled over to this special purpose vehicle set up and managed by KKR.

<sup>(3)</sup> Includes interests in SL SPV-2, L.P. which represent the Asset Owning Companies' pro-rata interest in one of Silver Lake Partners III's portfolio companies, which has been rolled over to this special purpose vehicle set up and managed by Silver Lake.

<sup>(4)</sup> Includes interests in WP AUSA, L.P. and WP AUSA, L.P. and WP AUSA I-A, L.P. which represent the Asset Owning Companies' pro-rata interest in one of Warburg Pincus's portfolio companies, which was rolled over to these special purpose vehicles set up and managed by Warburg Pincus.

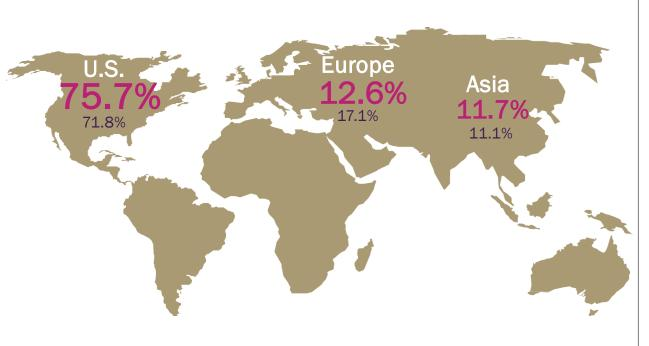
<sup>(5)</sup> Average weighted by Total NAV.

## Portfolio Profile



#### **Portfolio NAV**

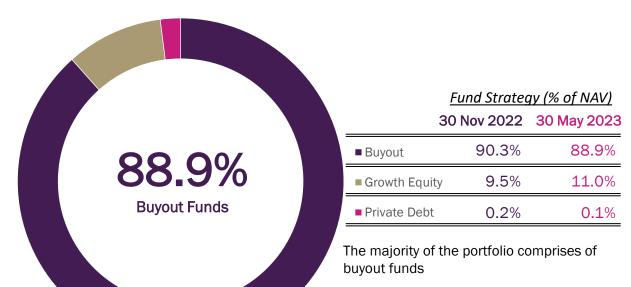
by Fund Region



Amounts reflect values as of 30 Nov 2022Amounts reflect values as of 30 May 2023

#### **Portfolio NAV**

by Fund Strategy



#### As of 30 May 2023

Top 3 PE Fund Managers (GPs)	%of NAV
Silver Lake Partners	22.9%
Warburg Pincus	8.6%
The Blackstone Group	7.7%

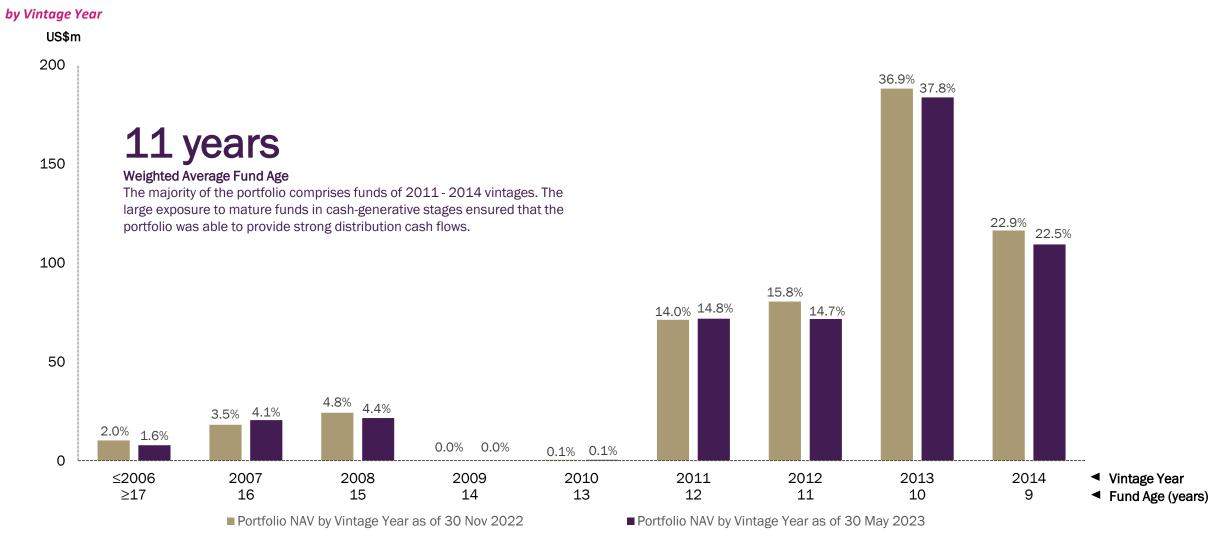
#### As of of 30 May 2023

Top 3 Fund Investments	%of NAV
Silver Lake Partners IV, L.P.	21.1%
Warburg Pincus Private Equity XI-B, L.P.	8.6%
Blackstone Capital Partners VI, L.P.	7.6%

### Portfolio Profile



#### **Portfolio NAV**



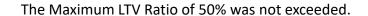
Note: (1) Percentage points above the bar represent percentages of Portfolio NAV at respective dates.

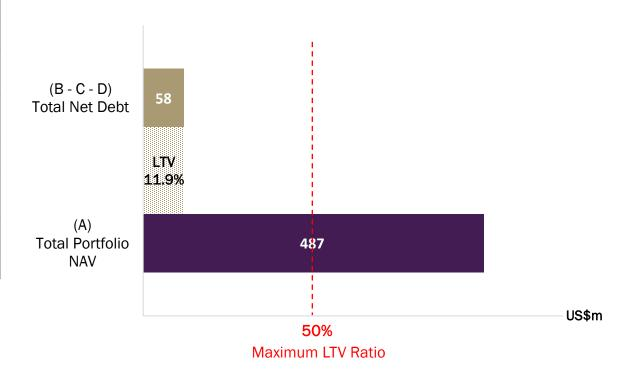
# Loan to Value ("LTV")



# **LTV Computation**

		Calculated as of Distribution Reference Date 30 May 2023
Α	Total Portfolio NAV	\$ 487
	Total Principal Amount of Bonds <sup>(1)</sup>	\$ 504
В	Liquidity Facility Loans Outstanding	\$ -
	Capital Call Facility Loans Outstanding	\$ -
С	Reserves Accounts Balance	\$ 394
D	Principal Repayment of Class B Bonds	\$ 52
B – C – D	Total Net Debt	\$ 58
(B – C – D) / A	LTV Ratio	11.9%





# Class B Partial Redemption



- Astrea IV will partially redeem US\$51,700,000 in aggregate of the principal amount with respect to the Class B Bonds (the "Partial Redemption Amount") on 14 June 2023 (the "Partial Redemption Date").
- A notice of redemption has been issued pursuant to Condition 5(B) of the Class B Bonds and is available on SGX and the Astrea IV website. Extracts of the notice are set out below.

	Amounts in US\$	Total Outstanding	Per US\$200,000 Bond
А	Original principal balance	110,000,000	200,000
В	Amount to be redeemed on 14 June 2023	51,700,000	94,000
C = A – B	Outstanding principal balance <sup>(1)</sup>	58,300,000	106,000
C/A	Factor	0.53	0.53

# Bondholders on record<sup>(2)</sup> on 13 June 2023, which is one business day before the Partial Redemption Date, will be entitled to receive the Partial Redemption Amount.

Illustration

After partial redemption on 14 June 2023, the outstanding principal balance of a US\$200,000 Class B Bond becomes US\$106,000. This represents a factor of 0.53 of the original principal balance.

- Astrea IV shall make payment of the Partial Redemption Amount in United States dollars to the Clearing Systems for the account of the Class B Bondholders.
- Future semi-annual interest payments of 6.75% per annum to Class B Bondholders will be based on the outstanding principal balance of the Class B Bonds.

# Bank Facilities as at 30 May 2023



(All amounts are in US\$ unless otherwise stated)



#### **Liquidity Facility Available**

# \$80m

- The Liquidity Facility allows the Issuer to draw down from the bank to pay senior payments and expenses, and interest payments of Bonds in the event of a shortfall.
- In this current Distribution Period, the Liquidity Facility was not drawn down.



#### Capital Call Facility Available

\$77m

- The Capital Call Facility allows the Issuer to draw down from the bank to pay capital calls in the event of a shortfall. It is sized to match total Undrawn Capital Commitments.
- In this current Distribution Period, the Capital Call Facility was not drawn down.



# **Appendix**



# **Priority of Payment Details**

		Distribu	lculated as of tion Reference Date 30 May 2023
Available Cash	Flow <sup>(1)</sup>	\$	72,237,261
Payments to:			
Clause 1	– Taxes and Expenses	\$	-
Clause 3	– Management Fees	\$	918,658
Clause 4	– Liquidity Facility	\$	283,111
Clause 5	– Class A-1 Bonds and Class A-2 Bonds interest expense	\$	9,878,547
Clause 6	– Class B Bonds interest expense	\$	3,712,500
Clause 9	– Repayment of Class B Bonds (90% of remaining cash), upon and after full redemption of Class A	\$	51,700,000
Clause 11	– Payment for Capital Calls and Capital Call Facility	\$	281,686
Clause 12	– Payment for taxes and expenses in excess of Clause 1 Cap	\$	156,972
Clause 14(iv	y) – Payment of 100% remaining cash flow to Sponsor	\$	5,305,787



# **Interest Payment Calculation**



- Interest payments may differ for different interest periods as it depends on the number of days in each period.
- If an interest payment date falls on a day which is not a business day in Singapore, interest payments will be made on the next business day in Singapore. Bondholders are not entitled to any further interest or other payment in this situation.
- On the Scheduled Call Date, Bondholders will be repaid at 100% of their principal value if conditions are satisfied.

Issue I		First Distribution 14 Dec 201		l Distribution Dat 14 Jun 2019	te Th	nird Distribution 14 Dec 2019		Fourth Distributio	 Scheduled Call Date 14 Jun 2023
	(S)	 	S S	 	<b>5</b>	 	5		
	183 days		182 days	1	183 days	1	183 days		
	Interest accrued for the 14 Jun 2018 – 13 Dec	•	terest accrued for the per 14 Dec 2018 – 13 Jun 201		st accrued for the p un 2019 – 13 Dec 2	·	terest accrued for 14 Dec 2019 – 13		

#### Example

If an investor holds a Class A-1 Bond with a principal value of S\$1,000:

For the first period	For the second period	For the third period	For the fourth period	Redemption
Interest is calculated as follows:	Interest is calculated as follows:	Interest is calculated as follows:	Interest is calculated as follows:	At redemption, the
\$\$1,000 x $\left(\frac{4.35\%}{365}\right)$ x 183 days	\$\$1,000 x $(\frac{4.35\%}{365})$ x 182 days	\$\$1,000 x $(\frac{4.35\%}{365})$ x 183 days	$\$\$1,000 \times (\frac{4.35\%}{365}) \times 183 \text{ days}$	principal of S\$1,000 per
= S\$21.81	= S\$21.69	= S\$21.81	= S\$21.81	Class A-1 Bond will be
- 5721.01	- 3521.03	- 3521.01	- 3521.01	repaid to the bondholder



# Glossary



This is a summary of defined terms. For full definitions please refer to the Astrea IV Prospectus.

#### **Capital Call Facility**

The Capital Call Facility is a facility provided by DBS Bank Ltd. that allows the Issuer to draw down from the bank to pay capital calls in the event of a shortfall.

#### **Capital Commitment**

Capital Commitment refers to the total amount of capital which the investors in a PE Fund are obliged to contribute to the PE Fund.

#### **Distribution Period**

Distribution Period refers, in relation to each semi-annual Distribution Date, to the period (i) commencing from the Issue Date (in the case of the initial Distribution Period) or the day immediately after the preceding Distribution Date (in the case of each Distribution Period subsequent to the initial Distribution Period) and (ii) ending on such Distribution Date. For the purpose of this tenth Distribution Report, the "Tenth Distribution Period" refers to the period 15 December 2022 to 14 June 2023. The next report will be in December 2023.

#### **Distribution Reference Date**

The Distribution Reference Date is the tenth business day preceding the Distribution Date. On each Distribution Date, the Available Cash Flow is applied to the Priority of Payments.

#### Fair Value Gains / Fair Value Losses

FV Gains occur when the portfolio appreciates in value. Fair Value Losses occur when the portfolio depreciates in value. These changes are marked to market and unrealised.

#### **Fund Administrator**

The Fund Administrator, Apex Fund and Corporate Services Singapore 1 Pte Limited (formerly known as Sanne (Singapore) Pte Limited), assists the Manager in administering the Capital Calls and distributions of the Astrea IV Portfolio. The Fund Administrator is also responsible for determining the Total Portfolio NAV and total Undrawn Capital Commitments.

#### **Liquidity Facility**

The Liquidity Facility is a facility provided by DBS Bank Ltd. to the Issuer to pay senior payments and expenses, and interest payments of the Bonds in the event of a shortfall.

# Glossary



#### Manager

The Manager, Azalea Investment Management Pte. Ltd., provides certain management services, such as approving Capital Calls, monitoring of, and reporting to the board of directors of the Issuer on, the performance of the Portfolio and supervising the performance of the Transaction Administrator and the Fund Administrator.

#### Maximum Loan-to-Value ("LTV") Ratio

The Transaction includes a feature called the Maximum LTV Ratio, which is 50%. If the LTV Ratio exceeds 50%, cash will be diverted to the Reserves Accounts, and if necessary, to repay the Class B Bonds until the Maximum LTV Ratio is no longer exceeded.

#### Net Asset Value ("NAV")

NAV means in relation to any Fund Investment of an Asset-Owning Company at any date, the most recent net asset value of such Fund Investment as reported by the General Partner ("GP") or manager of the applicable Fund Investment, and adjusted for distributions received and capital calls made up to such date.

#### **Reserves Accounts**

The Reserves Accounts are the bank accounts used by the Issuer to build up sufficient cash reserves to redeem the Class A-1 Bonds and Class A-2 Bonds on the Scheduled Call Date of 14 June 2023.

#### **Retained Amount**

On each Distribution Reference Date, the Manager may retain an amount, as it may decide would be appropriate, not exceeding US\$5,000,000 in the Operating Accounts (the "Retained Amount") for the purpose of funding Capital Calls (whether known, expected or as a contingency), instead of such amount being available for payments on the Distribution Date relating to such Distribution Reference Date.

#### **Transaction Administrator**

The Transaction Administrator, Apex Fund and Corporate Services Singapore 1 Pte Limited (formerly known as Sanne (Singapore) Pte Limited), provides administrative services in respect of payments to be made in accordance with the Priority of Payments and other services, including without limitation, determining whether the Maximum LTV Ratio has been exceeded and whether the Performance Threshold has been met (so as to determine whether the Bonus Redemption Premium will be payable).



# **Thank You**

www.azalea.com.sg/products/astrea-iv